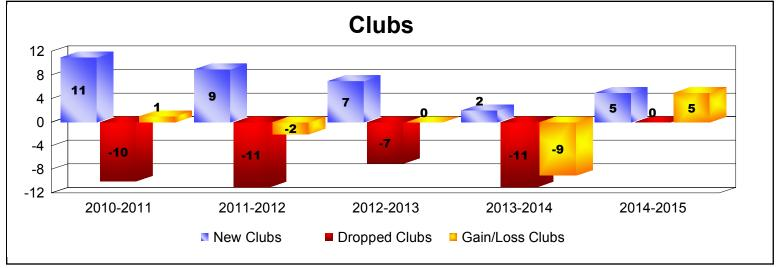
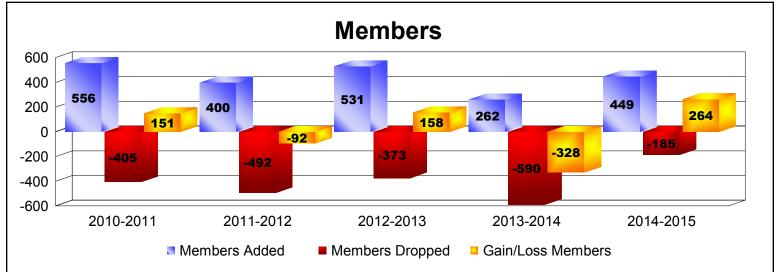
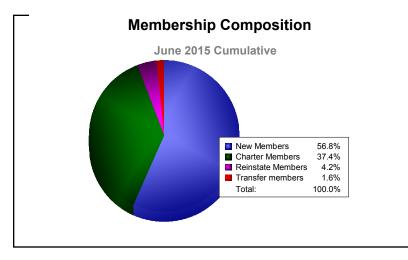
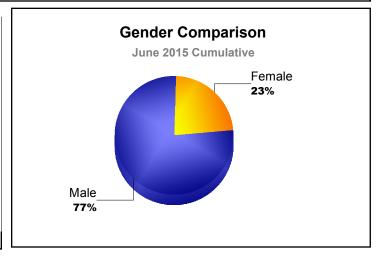
District 306 A1 As of June 2015 Cumulative

Year	New Clubs	Dropped Clubs	Gain/ Loss Clubs	New Members	Charter Members	Reinstate Members	Transfer Members	Total Member Added	Total Members Dropped	Gain/ Loss Members
2010-2011	11	-10	1	170	236	146	4	556	-405	151
2011-2012	9	-11	-2	139	208	48	5	400	-492	-92
2012-2013	7	-7	0	258	191	76	6	531	-373	158
2013-2014	2	-11	-9	87	83	75	17	262	-590	-328
2014-2015	5	0	5	255	168	19	7	449	-185	264
Average	7	-8	-1	182	177	73	8	440	-409	31









MBR0065 Page 1 of 1 7/23/2015 9:10:30AM